

THE NEW STANDARD

EGACY



Bluetooth

Product Catalog 11th Edition



Contacting CSI Water Treatm	ent Systems1
Contacting COL Match Treatin	

II. PRODUCTS SECTION

Water Softeners

Cabinet Softeners	2
Standard Two Tank Softener	3
Terminatr [™] Water Treatment System	
Signature Duplex Water System	
Signature Duplex Terminatr [™] System	
City Water Softener	
Optimizr™ - Combination Softener & Filter	
Tannin/Hardness Treatment System	
Nitrate/Sulfate Treatment System	

Iron / Sulfur Filters

11
12
13
14
15
16
17
18
20
21
22
24

Whole House Filter

Vhole House Filter	25
Arsenic / Heavy Metals Filters	26
Jpflow Filter	27
Titer Media Selection Guide	28
Jltrafilter	29
Vater Filter & Cartridges	30

Control Valves

Legacy View Signature Series 2	
Signature Series 2	
Signature Series Duplex	
Signature Series	
Clack WS1	

UV & RO Systems

"UV" Series Ultra Violet Systems	26
OV Series Offa Violet Systems	
TFC Reverse Osmosis Systems	
R/O Replacement Elements & Accesories	
· · · · · · · · · · · · · · · · · · ·	
Permanent Sediment Filters	
Tank Accessories	
Field Test Kits	41
Warranty	
,	



Contacting Us Is Easy

Mailing & Shipping Address

CSI Water Treatment Systems 710 Orange St. Ashland, Ohio 44805

Office Hours

8:00 a.m. - 5:00 p.m. Eastern Time Zone - Monday through Friday

Telephone & Fax Numbers

(419)-281-6829 (888)-363-9434 (419)-281-2375 Fax (Voice Mail is Active Evenings & Weekends)

Internet Web Address

http://www.csiwater.com



Cabinet Softener



Features

- Exclusive RS-1 Electronic Meter Initiated Controls
- Legacy View Bluetooth enabled control valve for advanced diagnostics and simplified setup
- Adjustable cycle times
- Calendar Day Override
- Battery Back Up
- 3/4" FNPT stainless steel bypass
- 1" FNPT stainless steel bypass (optional)
- Poly wound mineral tank with high flow 1" distribution tube
- High Flow brine safety float assembly, overflow fitting, grid plate, and brine well
- Space-saving, attractive, one-piece design

General Specifications	CM24	СМ32
Grains Capacity / Lbs Salt Used* per regeneration	24,000 / 12 20,250 / 7.5 15,000 / 4.5	32,000 / 15 27,000 / 9 20,000 / 6
Maximum Raw Water Hardness (grains)	50	75
Maximum Clear Iron / Manganese (ppm)	3	5
Exchange Resin (cu ft)	.75	1.0
Mineral Tank (polyglass)	9 x 35	9 x 35
Brine Tank (polyethylene w grid & safety)	N/A	N/A
Service Flow Rate** (gpm)	8.0	11.0
Backwash Flow Rate (gpm)	2.0	2.0
Gallons Used / Regeneration	86	88
Space Required	23 x 14 x 45	23 x 14 x 45
Approximate Shipping Weight (lbs)	88	100

* Factory Salt Setting: 9 lbs / cu. ft.

2

* * The pressure drop does not exceed 15.0 psi at the service flow rate.





Standard Two Tank Softener



Features

- Eliminates Hardness (Calcium & Magnesium)
- Reduces Iron / Manganese stains and taste
- Signature 2[™] Series Control Valve
- Legacy View Bluetooth enabled control valve for advanced diagnostics and simplified setup
- Adjustable cycle times
- Calendar Day Override (metered versions only)
- 3/4" FNPT stainless steel bypass
- 1" FNPT stainless steel bypass (optional)
- Poly wound mineral tank with high flow 1" distribution tube
- •"V" units feature Enpress® Vortech™ distributor plate for exceptional backwashing capability
- High Flow brine safety float assembly, overflow fitting, grid plate, and brine well
- Standard brine tank size 18" X 33" with space saving 14" x 14" and oversized 18" x 40" brine tanks available
- Simple 9 volt battery back-up keeps electronic meter active and will motor control valve to shut off position if in regeneration during power failure

General Specifications	TS24-S2 MS24-S2 TS24V-S2 MS24V-S2	TS32-S2 MS32-S2 TS32V-S2 MS32V-S2	TS48-S2 MS48-S2 TS48V-S2 MS48V-S2	TS64-S2 MS64-S2 TS64V-S2 MS64V-S2	TS96V-S2* MS96V-S2*
Grains Capacity - Regeneration / Lbs Salt Used**	24,000 / 12 20,250 / 7.5 15,000 / 4.5	32,000 / 15 27,000 / 9 20,000 / 6	48,000 / 24 40,500 / 15 30,000 / 9	64,000 / 30 54,000 / 18 40,000 / 12	96,000 / 45 81,000 / 27 60,000 / 18
Maximum Raw Water Hardness (grains)	50	75	100	100	100
Maximum Clear Iron / Manganese	3	5	5	5	5
Exchange Resin (cu ft per tank)	.75	1.0	1.5	2.0	3.0
Mineral Tanks (polyglass)	8 x 44	9 x 48	10 x 54	12 x 52	13 x 65
Brine Tank (polyethylene w grid & safety)	18 x 33	18 x 33	18 x 33	18 x 33	18 x 40
Service Flow Rate (gpm per active tank)*	8.0	10.0	11.0	12.0	14.0
Backwash Flow Rate (gpm)	1.5	2.0	2.4	3.5	
Gallons Used / Regeneration	79	90	101	140	
Backwash Flow Rate (gpm) Vortech (V) Units	1.2	1.5	2.0	2.4	3.0
Gallons Used / Regeneration Vortech (V) Units	69	78	90	117	126
Space Required	18x26x53	18x27x 56	18x28x 62	18x30x 60	18x32x 74
Approximate Shipping Weight (lbs)	88	100	133	164	285

*96 Series only available in Vortech Units

* The pressure drop does not exceed 15.0 psi at the service flow rate.

** Factory Salt Settings: - 9lbs./cuft.





- Eliminates hardness (Calcium & Magnesium)
- Eliminates Iron / Manganese stains and taste
- Signature Series 2[™] timeclock or meter initiated controls
- Legacy View Bluetooth enabled control valve for advanced diagnostics and simplified setup
- Advanced Electronic Technology & Simple programming
- Adjustable cycle times
- Calendar Day Override (metered versions only)
- 3/4" FNPT stainless steel bypass
- 1" FNPT stainless steel bypass (optional)
- Poly wound mineral tank with high flow 1" distribution tube
- All Units Feature Enpress® Vortech[™] distributor plate for exceptional backwashing capability
- High capacity fine mesh cation exchange resin
- High Flow brine safety float assembly, overflow fitting, grid plate and brine well
- Simple 9 volt battery back-up keeps electronic meter active and will motor control valve to shut off position if in regeneration during power failure

General Specifications	TSI32-S2 MSI32-S2	TSI48-S2 MSI48-S2	TSI64-S2 MSI64-S2	TSI96-S2 MSI96-S2
Grains Capacity - Regeneration / ** Lbs Salt Used	35,000 / 15 32,000 / 9 26,500 / 6	52,500 / 24 48,000 / 15 39,750 / 9	70,000 / 30 64,000 / 18 53,000 / 12	105,000 / 45 96,000 / 27 85,000 / 18
Maximum Raw Water Hardness (grains)	75	100	100	100
Maximum Clear Iron / Manganese	15	20	20	20
Exchange Resin (cu ft per tank)	1.0	1.5	2.0	3.0
Mineral Tanks (Vortech)	9 x 48	10 x 54	12 x 52	13 x 65
Brine Tank (polyethylene w grid & safety)	18 x 33	18 x 33	18 x 33	18 x 40
Service Flow Rate (gpm per active tank)*	10.0	11.0	12.0	14.0
Backwash Flow Rate (gpm)	1.2	1.5	2.0	2.4
Gallons Used / Regeneration	72	83	95	112
Space Required	18 x 27 x 56	18 x 28 x 62	18 x 30 x 60	18 x 32 x 74
Approximate Shipping Weight (lbs)	130	163	204	290

* The pressure drop does not exceed 15.0 psi at the service flow rate.

** Factory Salt Setting: 15lbs./cuft.

Min/Max working pressure: 20/125 psig. Min/Max operating temp: $33/120^{\circ}$ F. Comes standard with 3/4'' bypass. For a 1'' bypass, add 10B to suffix of all model numbers.





- Up to 30% savings in water & salt by never needing soft water reserve
- Never runs out of soft water, twin tanks eliminate the risk of untreated water bypass
- Easy installation with new injection molded, one-piece Plug-N'-Flow manifold
- New lower cost finally makes twin demand softeners a smart buy for every household
- Simple, adjustable valve programming makes changing salt setting & backwash / rinse duration easy to achieve peak performance
- No worries about time of day clock
- Easy to maintain because it uses standard Signature Series valve parts
- Features Vortech[™] tank technology maximizing capacity and efficiency
- Simple 9 volt battery back-up keeps electronic meter active and will motor control valve to shut off position if in regeneration during power failure

General Specifications	SD48 SD48V	SD64 SD64V	SD96 SD96V	SD128 SD128V
Grains Capacity - Regeneration / Lbs Salt Used (Per Tank)**	24,000 / 12.0 20,250 / 7.5 15,000 / 4.5	32,000 / 15.0 27,000 / 9.0 20,000 / 6.0	48,000 / 24.0 40,500 / 15.0 30,000 / 9.0	64,000 / 30.0 54,000 / 18.0 40,000 / 12.0
Maximum Raw Water Hardness (grains)	50	75	100	100
Maximum Clear Iron / Manganese	3	5	5	5
Exchange Resin (cu. ft. per tank)	.75	1.0	1.5	2.0
Mineral Tanks (polyglass)	(2) 8 x 44	(2) 9 x 48	(2) 10 x 54	(2) 12 x 52
Brine Tank (polyethylene w grid & safety)	18 x 33	18 x 33	18 x 33	18 x 33
Service Flow Rate (gpm per active tank)	8.0	10.0	11.0	12.0
Backwash Flow Rate (gpm)	1.5	2.0	2.4	3.5
Gallons Used / Regeneration	79	90	101	140
Backwash Flow Rate (gpm) Vortech (V) Units	1.2	1.5	2.0	2.4
Gallons Used / Regeneration Vortech (V) Units	69	78	90	117
Space Required	18 x 34 x 52	18 x 34 x 56	18 x 36 x 62	18 x 40 x 60
Approximate Shipping Weight (lbs)	139	169	237	299

** Factory Salt Setting: 9lbs./cuft.



Signature Series Duplex TERMINATR[™] System



Features

- Up to 30% savings in water & salt by never needing soft water reserve
- Never runs out of soft water, twin tanks eliminate the risk of untreated water bypass
- Easy installtion with new injection molded, one-piece Plug-N'-Flow manifold
- New lower cost finally makes twin demand softeners a smart buy for every household
- Simple, adjustable valve programming makes changing salt setting & backwash / rinse duration easy to achieve peak performance
- No worries about time of day clock
- Easy to maintain because it uses standard Signature Series valve parts
- Features Vortech[™] tank technology maximizing capacity and efficiency
- Simple 9 volt battery back-up keeps electronic meter active and will motor control valve to shut off position if in regeneration during power failure

General Specifications	SDI64	SDI96	SDI128
Grains Capacity - Regeneration / Lbs Salt Used (Per Tank)**	35,000 / 15 32,000 / 9 26,500 / 6	52,500 / 24 48,000 / 15 39,750 / 9	70,000 / 30 64,000 / 18 53,000 / 12
Maximum Raw Water Hardness (grains)	75	100	100
Maximum Clear Iron / Manganese	15	20	20
Exchange Resin (cu ft per tank)	1.0	1.5	2.0
Mineral Tanks (Vortech)	(2) 9 X 48	(2) 10 X 54	(2) 12 X 52
Brine Tank (polyethylene w grid & safety)	18 X 33	18 X 33	18 X 33
Service Flow Rate (gpm per active tank)*	10.0	11.0	12.0
Backwash Flow Rate (gpm)	1.2	1.5	2.0
Gallons Used / Regeneration	72	83	95
Space Required	18 X 34 X 56	18 X 36 X 62	18 X 40 X 60
Approximate Shipping Weight (lbs)	169	237	299

* The pressure drop does not exceed 15.0 psi at the service flow rate.

** Factory Salt Setting: 15lbs./cuft.



City Water Softener



Features

- Reduces hardness (Calcium & Magnesium)
- Reduces Chlorine and Chloramine taste and odor
- Signature Series 2[™] timeclock or meter initiated controls
- Legacy View Bluetooth enabled control valve for advanced diagnostics and simplified setup
- Features Enpress® Vortech™ mid-plate technology
- Adjustable cycle times
- Calendar Day Override (metered versions only)
- 3/4" FNPT stainless steel bypass
- 1" FNPT stainless steel bypass (optional)
- Poly wound mineral tank with high flow 1" distribution tube
- High capacity cation exchange resin / Catalytic Carbon
- High Flow brine safety float assembly, overflow fitting, grid plate and brine well
- Simple 9 volt battery back-up keeps electronic meter active and will motor control valve to shut off position if in regeneration during power failure

General Specifications	TSC32-S2	MSC32-S2	TSC48-S2	MSC48-S2
Regeneration Type	Timed	Metered	Timed	Metered
Catalytic Carbon Media	.5 cu ft	.5 cu ft	1 cu ft	1 cu ft
Softener Resin	1 cu ft	1 cu ft	1.5 cu ft	1.5 cu ft
Grains Capacity - Regeneration / Lbs Salt Used	32,000 / 15 27,000 / 9 20,000 / 6	32,000 / 15 27,000 / 9 20,000 / 6	48,000 / 24 40,500 / 15 30,000 / 9	48,000 / 24 40,500 / 15 30,000 / 9
**Salt Used / Regeneration (lbs)	9.0	9.0	15.0	15.0
Maximum Raw Water Hardness (gpg)	75	75	100	100
Maximum Raw Water Iron (ppm)	5	5	5	5
Service Flow Rate (gpm)*	5	5	8	8
Intermittent Flow Rate (gpm)	7	7	10	10
Backwash Flow Rate (gpm)	2.4	2.4	3.5	3.5
Mineral Tank Size (inches)	10 x 54	10 x 54	13 x 65	13 x 65
Gallons Used / Backwash	81	81	105	105
Space Required	18 x 28 x 62	18 x 28 x 62	18 x 31 x 73	18 x 31 x 73
Approximate Shipping Weight (lbs)	130	130	240	240

* The pressure drop does not exceed 15.0 psi at the service flow rate.

** Factory Salt Setting; 9lbs./cuft.





- Perfect for Filtering and Softening in ONE system
- Signature Series 2[™] timeclock or meter initiated controls
- Legacy View Bluetooth enabled control valve for advanced diagnostics and simplified setup
- Features Enpress® Vortech™ mid-plate technology
- Adjustable cycle times
- Calendar Day Override (metered versions only)
- 3/4" FNPT stainless steel bypass
- 1" FNPT stainless steel bypass(optional)
- Poly wound mineral tank with high flow 1" distribution tube
- High capacity cation exchange resin
- Dome fill opening for ease of service
- High flow brine safety float assembly, overflow fitting, grid plate, and brine well
- Simple 9 volt battery back-up keeps electronic meter active and will motor control valve to shut off position if in regeneration during power failure

General	Two Tanks in One				Two Tanks in One		
Specifications	TSF32-10D-S2	MSF32-10D-S2	TSF48-15D-S2	MSF48-15D-S2			
Regeneration Type	Timed	Metered	Timed	Metered			
Select Filter Media	1 cu ft	1 cu ft	1.5 cu ft	1.5 cu ft			
Softening Capacity	32,000	32,000	48,000	48,000			
**Salt Used / Regeneration (lbs)	15.0	15.0	24.0	24.0			
Service Flow Rate (gpm)*	5	5	8	8			
Intermittent Flow Rate (gpm)	7	7	10	10			
Backwash Flow Rate (gpm)	5	5	7	7			
Mineral Tank Size (inches)	10 x 65	10 x 65	13 x 65	13 x 65			
Gallons Used / Backwash	130	130	170	170			
Space Required	18 x 28 x 73	18 x 28 x 73	18 x 31 x 73	18 x 31 x 73			
Approximate Shipping Weight (lbs)	126	126	182	182			

* The pressure drop does not exceed 15.0 psi at the service flow rate.

** Factory Salt Setting; 15lbs./cuft.



Tannin / Hardness Treatment System



Features

- Reduces hardness (Calcium & Magnesium)
- Reduces Tannin stains, taste & odor
- Signature Series 2[™] timeclock or meter initiated controls
- Legacy View Bluetooth enabled control valve for advanced diagnostics and simplified setup
- Features Enpress
 ® Vortech™ Distributor plate
- Adjustable cycle times
- 3/4" FNPT stainless steel bypass
- 1" FNPT stainless steel bypass (optional)
- Poly wound mineral tank with high flow 1" distribution tube
- High capacity cation exchange resin
- High capacity Tannin Anion exchange resin
- High flow brine safety float assembly, overflow fitting, grid plate and brine well
- Simple 9 volt battery back-up keeps electronic meter active and will motor control valve to shut off position if in regeneration during power failure

General Specifications	TST32-S2 MST32-S2	TST48-S2 MST48-S2	TST64-S2 MST64-S2
Grains Capacity / Hardness per Regeneration	24,000	32,000	48,000
**Salt Used / Regeneration (lbs)	12.0	15.0	24.0
Maximum Raw Water Hardness (grains)	50	75	100
Maximum Clear Iron / Manganese (ppm)	.50	.50	.50
Exchange Resin (cu ft) Tannin Resin (cu ft)	.75 .25	1.0 .50	1.5 .50
Mineral Tank (Vortech ™)	9 x 48	10 x 54	12 x 52
Brine Tank (polyethylene with grid & safety)	18 x 33	18 x 33	18 x 33
Service Flow Rate (gpm)*	10.0	11.0	12.0
Backwash Flow Rate ((gpm)	1.2	1.5	2.0
Gallons Used / Regeneration	69	80	93
Space Required	18 x 27 x 56	18 x 28 x 62	18 x 30 x 60
Approximate Shipping Weight (lbs)	100	133	164

* The pressure drop does not exceed 15.0 psi at the service flow rate.

**Factory Salt Setting; 15lbs./cuft.





- Reduces Nitrates (EPA MCL* 10.0 mg/l)
- Reduces Sulfates (EPA SMCL** 250 mg/l)
- Reduces Fluoride (EPA MCL* 4.0 mg/l)
- Signature Series 2[™] time clock or meter initiated controls
- Legacy View Bluetooth enabled control valve for advanced diagnostics and simplified setup
- Adjustable cycle times
- Calendar Day Override (metered versions only)
- 3/4" FNPT stainless steel bypass
- 1" FNPT stainless steel bypass (optional)
- Poly wound mineral tank with high flow 1" distribution tube
- Features Enpress® Vortech[™] Distributor plate for exceptional backwashing capability
- High capacity Nitrate Selective Anion exchange resin
- High flow brine safety float assembly, overflow fitting, grid plate, and brine well
- Simple 9 volt battery back-up keeps electronic meter active and will motor control valve to shut off position if in regeneration during power failure

MCL – Maximum recommended primary contaminant level

** SMCL - Maximum recommended secondary contaminant level

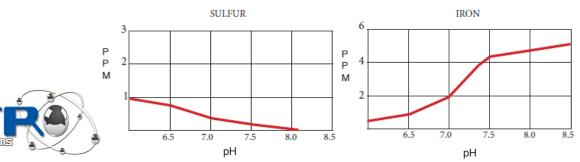
General Specifications	TN15-S2 MN15-S2	TN25-S2 MN25-S2
Grains Capacity / Regeneration	15,000	25,000
Salt Used / Regeneration	18.0	30.0
Maximum Raw Water Nitrate / Sulfate (mg/l)	100	100
Maximum Clear Iron / Manganese (ppm)	0	0
Exchange Resin (cu ft)	1.5	2.5
Mineral Tank (Vortech ™)	10 x 54	13 x 54
Brine Tank (polyethylene with grid & safety)	18 x 33	18 x 33
Service Flow Rate (gpm)*	5.0	8.0
Backwash Flow Rate ((gpm)	1.2	2.4
Gallons Used / Regeneration	60	80
Space Required	18 x 28 x 62	18 x 31 x 62
Approximate Shipping Weight (lbs)	133	251





- Proprietary Signature Series 2[™] control valve with independently programmable air draw & backwash cycles saving THOUSANDS of gallons of water per year
- Legacy View Bluetooth enabled control valve for advanced diagnostics and simplified setup
- Simplicity of a single tank aeration system that can be used with any type of well pump and system (standard submersible, constant pressure, jet pump)
- Precise external air injection directly into the media tank to help prevent control valve fouling & for ease of service
- Operates on low 12 vdc power
- Smart Blend[™] media for efficient reduction of iron, manganese, sulfur & correction of low pH
- Enpress® Vortech™ distributor plate for exceptional backwashing capability
- 3/4" FNPT stainless steel bypass
- 1" FNPT stainless steel bypass (optional)
- Simple 9 volt battery back-up keeps electronic meter active and will motor control valve to shut off position if in regeneration during power failure

Note: Caution should always be used in sizing filters. Always choose a unit by satisifying the Backwash Requirement. Use of a flow control in the Service Line is highly recommended. Consult the factory or your field sales person with questions.

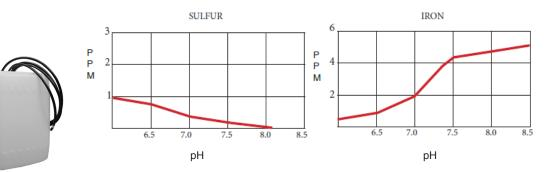


General Specifications	NTF15	NTF25	
Filter Media Type	SMART BLEND™		
Filter Media Capacity (cu ft)	1.5	2.5	
Mineral Tank (Vortech ™)	10 X 54	13 X 54	
Service Flow Rate - Continuous (gpm)	5	8	
Service Flow Rate - Intermittent (gpm)	7	10	
Backwash Flow Rate (gpm)	5.0	7.0	
Gallons Used / Backwash	106	146	
Space Required	10 X 10 X 62	13 X 13 X 62	
Approximate Shipping Weight (lbs)	145	221	





- Proprietary Signature Series 2[™] control valve with TWEDO (Twin Electric Drive Operation) function (Patent 9212070) permitting pumpless injection of chlorine or peroxide during back wash using the ready-to-use Oxyclean NP (optional)
- Legacy View Bluetooth enabled control valve for advanced diagnostics and simplified setup
- Simplicity of a single tank aeration system that can be used with any type of well pumping system (standard submersible, constant pressure, jet pump)
- Precise external air injection directly into the media tank to help prevent control valve fouling & for ease of service
- Operates on low 12 vdc power
- Smart Blend[™] media for efficient reduction of iron, manganese, sulfur & correction of low pH
- Enpress® Vortech™ distributor plate for exceptional backwashing capability
- 3/4" FNPT stainless steel bypass
- 1" FNPT stainless steel bypass (optional)
- Simple 9 volt battery back-up keeps electronic meter active and will motor control valve to shut off position if in regeneration during power failure



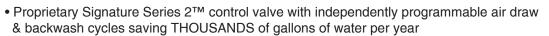
General Specifications	NTP15	NTP25
Filter Media Type	SMART BLEND™	
Filter Media Capacity (cu ft)	1.5	2.5
Mineral Tank (Vortech ™)	10 X 54	13 X 54
Service Flow Rate - Continuous (gpm)	5	8
Service Flow Rate - Intermittent (gpm)	7	10
Backwash Flow Rate (gpm)	5.0	7.0
Gallons Used / Backwash	106	146
Space Required	10 X 10 X 62	13 X 13 X 62
Approximate Shipping Weight (Ibs)	145	221

OxyClean Option

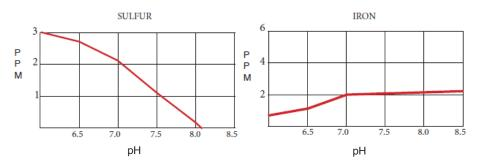
The OXY-08NP attaches to your Nitro Pro, allowing it to inject a chlorine solution during backwash.







- Legacy View Bluetooth enabled control valve for advanced diagnostics and simplified setup
- Simplicity of a single tank aeration system that can be used with any type of well pump and system (standard submersible, constant pressure, jet pump)
- The control valve slowly releases compressed air charge prior to backwash cycle elminating the explosive blast that can dislodge the drain line
- Precise external air injection directly into the media tank to help prevent control valve fouling & for ease of service
- Operates on low 12 vdc power
- Catalytic Carbon and KDF Cubes for Sulfur Reduction
- Enpress® Vortech[™] distributor plate for exceptional backwashing capability
- 3/4" FNPT stainless steel bypass
- 1" FNPT stainless steel bypass (optional)
- Simple 9 volt battery back-up keeps electronic meter active and will motor control valve to shut off position if in regeneration during power failure



General Specifications	NTF15S	NTF25S
Filter Media Type	CATAYLIC CARBON	
Filter Media Capacity (cu ft)	1.5	2.5
KDF Cubes	1.5 lbs	2.5 lbs
Mineral Tank (Vortech ™)	10 X 54	13 X 54
Service Flow Rate - Continuous (gpm)	5	8
Service Flow Rate - Intermittent (gpm)	7	10
Backwash Flow Rate (gpm)	5.0	7.0
Gallons Used / Backwash	106	146
Space Required	10 X 10 X 62	13 X 13 X 62
Approximate Shipping Weight (lbs)	145	221

CSI Water Treatment, 710 Orange Street, Ashland, OH 44805 · Phone 419-281-6829 · 888-363-9434 ©2016 CSI · Fax 419-281-2375 · www.csiwater.com

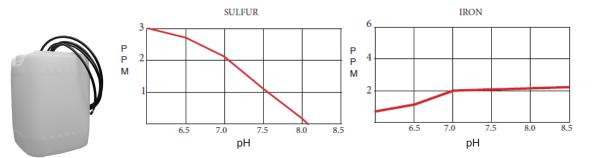




OxyClean Option The OXY-08NP attaches to your Nitro Pro, allowing it to inject a peroxide only solution during backwash.

 Proprietary Signature Series 2[™] control valve with TWEDO (Twin Electric Drive Operation) 	
function (patent pending) permitting pumpless injection of chlorine or peroxide during backwash	
using the ready-to-use Oxyclean NP (optional)	

- Legacy View Bluetooth enabled control valve for advanced diagnostics and simplified setup
- Simplicity of a single tank aeration system that can be used with any type of well pumping system (standard submersible, constant pressure, jet pump)
- The control valve slowly releases compressed air charge prior to backwash cycle elminating the explosive blast that can dislodge the drain line
- Precise external air injection directly into the media tank to help prevent control valve fouling & for ease of service
- Operates on low 12 vdc power
- Catalytic Carbon and KDF Cubes for Sulfur Reduction
- Enpress® Vortech™ distributor plate for exceptional backwashing capability
- 3/4" FNPT stainless steel bypass
- 1" FNPT stainless steel bypass (optional)
- KDF Cubes
- Simple 9 volt battery back-up keeps electronic meter active and will motor control valve to shut off position if in regeneration during power failure



General Specifications	NTP15S	NTP25S
Filter Media Type	CATALYTIC CARBON	
Filter Media Capacity (cu ft)	1.5	2.5
KDF Cubes	1.5 lbs	2.5 lbs
Mineral Tank (Vortech ™)	10 X 54	13 X 54
Service Flow Rate - Continuous (gpm)	5	8
Service Flow Rate - Intermittent (gpm)	7	10
Backwash Flow Rate (gpm)	5.0	7.0
Gallons Used / Backwash	106	146
Space Required	10 X 10 X 62	13 X 13 X 62
Approximate Shipping Weight (lbs)	145	221

CSI Water Treatment, 710 Orange Street, Ashland, OH 44805 · Phone 419-281-6829 · 888-363-9434 ©2016 CSI · Fax 419-281-2375 · www.csiwater.com

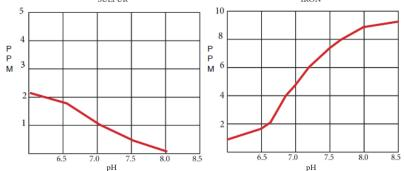


SIDEKICK[™] Single Tank Aeration Filter

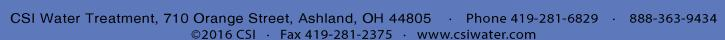
Revolutionary Features

- Air is injected into the top of the tank converting ferrous iron to ferric iron after untreated water has passed through the control valve preventing the control valve from fouling with iron
- Signature Series 2[™] electronic control valve
- Legacy View Bluetooth enabled control valve for advanced diagnostics and simplified setup
- Air draw cycle can be initiated without a backwash cycle saving 1000's of gallons of water annually
- . The control valve slowly releases compressed air charge prior to backwash cycle eliminating the explosive blast that can dislodge the drain line
- · Battery Back-Up with drain line shut off
- Adjustable cycle times
- 3/4" FNPT stainless steel bypass valve
- 1" FNPT stainless steel bypass valve (optional)
- High Flow 1" distributor tube
- Smart Blend filter media
- Top cap fill opening for ease of service
- Compatible with any type of well pump system
- Patent 9212070, other patents pending
- · Simple 9 volt battery back-up keeps electronic meter active and will motor control valve to shut off position if in regeneration during power failure

Note: Caution should always be used in sizing filters. Always choose a unit by satisifying the Backwash Requirement. Use of a flow control in the Service Line is highly recommended. Consult the factory or your field sales person with questions. SULFUR IRON



рН	I	ьн
General Specifications	SK15	SK25
Filtration Media Capacity (CU. FT.)	1.5 cu. ft.	2.5 cu. ft.
Mineral Tank	10 X 54	13 X 54
Service Flow Rate - Continuous (GPM)	5	8
Service Flow Rate - Intermittent (GPM)	7	10
Backwash Flow Rate (GPM)	5.0	7.0
Gallons Used / Backwash	106	146
Space Required (D x W x H inches)	10 X 21 X 61	13 X 24 X 61
Approximate Shipping Weight	160	236



Ozone Complete **Option Available**

backwash.

OxyClean Option The OXY-08NP attaches to your unit, allowing it to inject a peroxide only solution during

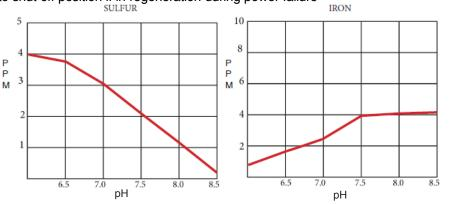


SIDEKICK[™] 'S' Single Tank Aeration Filter



Revolutionary Features

- Air is injected into the top of the tank converting ferrous iron to ferric iron after untreated water has passed through the control valve preventing the control valve from fouling with iron
- Signature Series 2[™] electronic control valve
- Legacy View Bluetooth enabled control valve for advanced diagnostics and simplified setup
- Air draw cycle can be initiated without a backwash cycle saving 1000's of gallons of water annually
- The control valve slowly releases compressed air charge prior to back wash cycle eliminating the explosive blast that can dislodge the drain line
- Adjustable cycle times
- 3/4" FNPT stainless steel bypass valve
- 1" FNPT stainless steel bypass valve (optional)
- High Flow 1" distributor tube
- Catalytic Carbon and KDF Cubes for Sulfur Reduction
- Top cap fill opening for ease of service
- Compatible with any type of well pump system
- Patent 9212070, other patents pending
- Simple 9 volt battery back-up keeps electronic meter active and will motor control valve to shut off position if in regeneration during power failure



General Specifications	SK15S	SK25S
Filtration Media Capacity (CU. FT.)	1.5 cu. ft.	2.5 cu. ft.
KDF Cubes	1.5 lbs	2.5 lbs
Mineral Tank	10 X 54	13 X 54
Service Flow Rate - Continuous (GPM)	5	8
Service Flow Rate - Intermittent (GPM)	7	10
Backwash Flow Rate (GPM)	5.0	7.0
Gallons Used / Backwash	106	146
Space Required (D x W x H inches)	10 X 21 X 61	13 X 24 X 61
Approximate Shipping Weight	160	236



REACTR ™ Treatment System

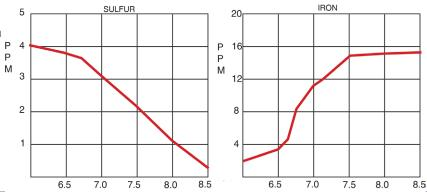


Features

- Treats Iron, Sulfur, Manganese
- Signature Series 2[™] control valve
- Legacy View Bluetooth enabled control valve for advanced diagnostics and simplified setup
- Adjustable cycle times
- High backwash flow capability
- 3/4" FNPT stainless steel bypass
- 1" FNPT stainless steel bypass (optional)
- Features Enpress® Vortech™ distributor plate
- Poly wound REACTR™ Tank
- Poly wound mineral tank
- Large "UT" style aeration tank (optional)
- Simple 9 volt battery back-up keeps electronic meter active and will motor control valve to shut off position if in regeneration during power failure

General Specifications	RF15-S2	RF20-S2	RF25-S2	RF30-S2
Filter Media Type		SmartBlend ™		
Filter Media Capacity (cu ft)	1.5	2.0	2.5	3.0
REACTR ™ Tank (polyglass)	10 x 54	10 x 54	10 x 54	16 x 40
Mineral Tanks (Vortech)	10 x 54	12 x 52	13 x 54	13 x 65
Service Flow Rate - Continuous (gpm)	5	6	8	9
Service Flow Rate - Intermittent (gpm)	7	8	10	11
Backwash Flow Rate (gpm)	5.0	6.0	7.0	7.0
Gallons Used / Regeneration	100	120	140	140
Space Required - Filter Tank	10 x 10 x 62	10 x 10 x 62	10 x 10 x 62	16 x 16 x 73
Approximate Shipping Weight (lbs)	165	236	270	311

Note: Caution should always be used in sizing filters. Always choose a unit by satisifying the *Backwash Requirement*. Use of a flow control in the Service Line is highly recommended. Consult the factory or your field sales person with questions. Oxyclean can be added to any existing Reactr or Reactr VS system.



CSI Water Treatment, 710 Orange Street, Ashland, OH 44805 · Phone 419-281-6829 · 888-363-9434 ©2016 CSI · Fax 419-281-2375 · www.csiwater.com



REACTR VS™ Treatment System

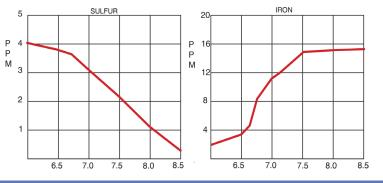


Features

- Designed for use with constant pressure (variable speed) and jet type pumping systems
- Signature Series 2[™] Control Valve with meter for precise compressor control
- Legacy View Bluetooth enabled control valve for advanced diagnostics and simplified setup
- Quiet, high output, oil less air compressor for maximum aeration
- · Adjustable cycle times
- High backwash flow capability
- 3/4" FNPT stainless steel bypass
- 1" FNPT stainless steel bypass (optional)
- Features Enpress® Vortech™ distributor plate
- Poly wound REACTR[™] tank
- Poly wound mineral tank
- Large "UT" style aeration tank (optional)
- Simple 9 volt battery back-up keeps electronic meter active and will motor control valve to shut off position if in regeneration during power failure

General Specifications	RF15VS-S2	RF20VS-S2	RF25VS-S2	RF30VS-S2
Filter Media Type		SmartBlend ™		
Filter Media Capacity (cu ft)	1.50	2.00	2.50	3.00
REACTR ™ Tank (polyglass)	10 x 54	10 x 54	10 x 54	16 x 40
Mineral Tank (Vortech ™)	10 x 54	12 x 52	13 x 54	13 x 65
Service Flow Rate - Continuous (gpm)	5	6	8	9
Service Flow Rate - Intermittent (gpm)	7	8	10	11
Backwash Flow Rate (gpm)	5.0	6.0	7.0	7.0
Gallons Used / Backwash	100	120	140	140
Space Required - Filter Tank	10 x 10 x 62	10 x 10 x 62	10 x 10 x 62	16 x 16 x 73
Approximate Shipping Weight (lbs)	175	246	280	321

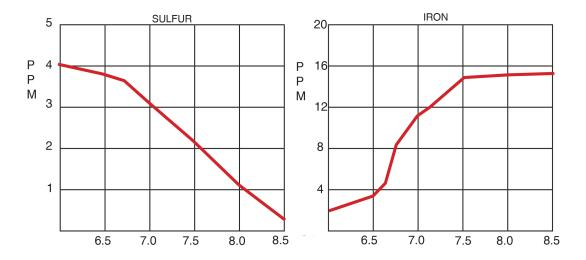
Note: Caution should always be used in sizing filters. Always choose a unit by satisifying the *Backwash Requirement*. Use of a flow control in the Service Line is highly recommended. Consult the factory or your field sales person with questions. Oxyclean can be added to any existing Reactr or Reactr VS system.



CSI Water Treatment, 710 Orange Street, Ashland, OH 44805 · Phone 419-281-6829 · 888-363-9434 ©2016 CSI · Fax 419-281-2375 · www.csiwater.com



With the advent of constant pressure (variable speed) pumping systems, CSI Water Treatment went back to the drawing board to engineer a REACTR[™] system that will effectively treat iron, manganese and sulfur gas when a constant pressure well system is utilized - the REACTR VS[™]. The REACTR VS[™] will work equally well for jet pump type systems, where typical air injection systems won't. Incorporating a quiet, high output, oil less air compressor, the REACTR VS[™] provides the aeration power for chemical free treatment of problem well water. For those really tough jobs the REACTR VS[™] is designed to add the *Oxyclean*[™] VS option for chlorinating the entire system every backwash cycle. The Signature Series 2[™] control valves provide high backwash flow capabilities and utilizes an integral contact flow meter for precise compressor control. The REACTR VS[™] system provides new technology treatment for new technology constant pressure pumping systems!



ReactR / ReactR VS

Manganese Removal						
ReactR [™] capability to remove Manganese from water is critcally dependent on the Iron and pH levels as shown below:						
If the Iron to Manganese ration is: Then the pH must be at least:						
10:1	7.0					
5:1 7.8						
1:1 8.3						
0:1 8.5						





- Automatically cleans the entire REACTR™ system with every backwash
- Ideal for situations where media bed becomes fouled by high levels of ferric iron, iron or sulfur bacteria* and tannins*
- Installs in minutes
- Can be added to any existing REACTR™ system without changes to the plumbing or electrical wiring
- Effectively uses chlorine* or hydrogen peroxide*
- No pump adjustments required
- No pump check valves to maintain

CSI first introduced the REACTR[™], a truly innovative chemical free oxidation system for the reduction of iron, manganese and sulfur gas. Now after extensive research and development CSI is proud to introduce the OXYCLEAN[™] Automatic REACTR[™] Cleansing System. A system that will enhance the operating performance of a REACTR[™] installed on exceptionally poor water quality situations. Situations that are normally tough to handle and require a high level of maintenance can now be solved with the OXYCLEAN[™] Automatic Cleansing System.

Plugged pipes and fouled media beds can be the result of low levels of iron or sulfur bacteria^{*}, tannins^{*} and high levels of ferric iron. Many times these situations require a messy, time consuming service call. The OXYCLEAN[™] Automatic Cleansing System can reduce these types of calls.

Installed in minutes the OXYCLEAN[™] System will automatically inject chlorine^{*} or hydrogen peroxide^{*} during every backwash to clean the **entire** REACTR[™] system and associated plumbing such as inlet plumbing, tank tees, etc. Every REACTR[™] System built has the optional OXYCLEAN[™] in mind, installation is easy and can be done during or after installation of the REACTR[™] without any changes to the plumbing or electrical wiring. Install the REACTR[™] with the OXYCLEAN[™] Cleansing System today and reduce those annoying service calls tomorrow.

* Not to be substituted for accepted disinfection techniques for moderate or high levels of these contaminants.



HYDROXR [™] Aeration / Peroxide System



Features

- Combines aggressive pressurized aeration with the oxidation of hydrogen peroxide (H2O2)
- For treatment of extreme levels of iron, manganese and sulfur gas
- Signature Series 2[™] Control Valve
- Legacy View Bluetooth enabled control valve for advanced diagnostics and simplified setup
- Features Enpress® Vortech™ distributor plate
- Disinfection properties with added contact time for iron, manganese and sulfur bacteria control
- Includes reliable peristaltic chemical feed pump package for self-priming operation
- Adjustable cycle times
- · High backwash flow capability
- 3/4" FNPT stainless steel bypass
- 1" FNPT stainless steel bypass (optional)
- Poly wound HYDROXR[™] and mineral tank
- Simple 9 volt battery back-up keeps electronic meter active and will motor control valve to shut off position if in regeneration during power failure

General Specifications	UTP15-S2	UTP20-S2	UTP25-S2	UTP30-S2
Filter Media Type		SmartB	lend ™	
Filter Media Capacity (cu ft)	1.5	2.0	2.5	3.0
Mineral Tank (Vortech ™)	10 x 54	12 x 52	13 x 54	13 x 65
Service Flow Rate - Continuous (gpm)	5	6	8	9
Service Flow Rate - Intermittent (gpm)	7	8	10	11
Backwash Flow Rate (gpm)	5.0	6.0	7.0	7.0
Gallons Used / Backwash	100	120	140	140
Space Required HydroxR ™ Tank	21 x 21 x 74			
Space Required Filter Tank	10 x 10 x 62	12 x 12 x 60	13 x 13 x 62	13 x 13 x 73
Space Required Feed Pump System	17 x 17 x 28.5			
Approximate Shipping Weight (lbs)	175	246	280	321

Note: Caution should always be used in sizing filters! Always choose a unit by first satisfying the *Backwash requirement*. Use of a flow control in the Service Line is highly recommended. Consult the factory or your field sales person with questions.



HYDROXR[™] VS Aeration / Peroxide System



Features

- Specifically designed for use with constant pressure (variable speed) and jet style pumping systems where treatment of extreme levels of iron, manganese and sulfur gas is required
- Disinfection properties with added contact time for iron, manganese and sulfur bacteria control
- Includes reliable peristaltic chemical feed pump package for self-priming operation
- Signature Series 2[™] control valve with built in contact flow meter for precise metering of hydrogen peroxide & compressor control
- Legacy View Bluetooth enabled control valve for advanced diagnostics and simplified setup
- Advanced electronic technology and simple programming
- Adjustable cycle times
- High backwash flow capability
- 3/4" FNPT stainless steel bypass
- 1" FNPT stainless steel bypass (optional)
- Features Enpress® Vortech™ distributor plate
- Poly wound HydroxR[™] and mineral tank
- Simple 9 volt battery back-up keeps electronic meter active and will motor control valve to shut off position if in regeneration during power failure

General Specifications	UTP15VS-S2	UTP20VS-S2	UTP25VS-S2	UTP30VS-S2
Filter Media Type		SmartB	llend ™	
Filter Media Capacity (cu ft)	1.5	2.0	2.5	3.0
Mineral Tank (Vortech ™)	10 x 54	12 x 52	13 x 54	13 x 65
Service Flow Rate - Continuous (gpm)	5	6	8	9
Service Flow Rate - Intermittent (gpm)	7	8	10	11
Backwash Flow Rate (gpm)	5.0	6.0	7.0	7.0
Gallons Used / Backwash	100	120	140	140
Space Required HydroxR ™ Tank	21 x 21 x 71			
Space Required Filter Tank	10 x 10 x 62	12 x 12 x 60	13 x 13 x 62	13 x 13 x 73
Space Required Feed Pump System	17 x 17 x 28.5			
Approximate Shipping Weight (lbs)	175	246	280	321

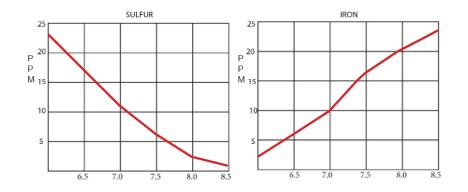
Note: Caution should always be used in sizing filters! Always choose a unit by first satisfying the *Backwash requirement*. Use of a flow control in the Service Line is highly recommended. Consult the factory or your field sales person with questions.



CSI Water Treatment Systems first introduced a truly revolutionary product for the reduction of iron, manganese, and sulfur gas - the **REACTR[™]**. Now CSI unveils a system that combines the aggressive pressurized aeration technology of REACTR[™] with the oxidation power of hydrogen peroxide for treatment of virtually unlimited levels of iron, manganese and sulfur gas - the HydroxR[™]! At the same time, bacteriological forms of these constituents are controlled without the creation of chemical byproducts, contact tanks or the on going maintenance of rebedding carbon filters. The included chemical feed pump package is of a peristaltic design for self-priming operation. Add the advanced electronic technology and features of the Signature Series[™] or Signature Series 2[™] control valves and you have a system that will provide capabilities for problem water treatment that you never thought possible - the **HydroxR[™]**.

The HydroxR[™] VS System that will effectively treat extreme levels of iron, manganese and sulfur gas when a constant pressure well system is utilized. The HydroxR VS[™] will work equally well for jet pump type systems, where typical air injection systems won't. The Signature Series 2[™] control valves provide high backwash flow capabilities and utilizes an integral contact flow meter for precise injection of hydrogen peroxide and compressor control no matter what the flow rate. The large HydroxR VS[™] contact tank provides the necessary time for adequate disinfection of iron, manganese and sulfur bacteria. The HydroxR VS[™] System provides new technology treatment for new technology constant pressure pumping systems.

HydroxR / HydroxR VS



Manganese Removal					
Hydroxr [™] capability to remove Manganese from water is critcally dependent on the Iron and pH levels as shown below:					
If the Iron to Manganese ration is: Then the pH must be at least:					
5:1	7.0				
1:1	7.8				
0:1 8.3					

CSI Water Treatment, 710 Orange Street, Ashland, OH 44805 · Phone 419-281-6829 · 888-363-9434 ©2016 CSI · Fax 419-281-2375 · www.csiwater.com



Greensand Plus [™] Filters



Features

- Signature Series 2[™] control valve
- Legacy View Bluetooth enabled control valve for advanced diagnostics and simplified setup
- Adjustable cycles
- Battery Back-Up
- High backwash flow capability
- 3/4" FNPT stainless steel bypass
- 1" FNPT stainless steel bypass (optional)
- Poly wound mineral tank with high flow 1" distribution tube
- Features Enpress® Vortech[™] distributor plate for exceptional backwashing capability
- Includes KMNO4 feed pot with grid platform and float shutoff
- Regenerates with KF02N permanganate

General Specifications	IF10-S2	IF15-S2	IF20-S2	IF25-S2
Filter Media		Greensar	nd Plus ™	
Filter Media Capacity (cu ft)	1.00	1.50	2.00	2.50
Garnet Sand Underbed (lbs)	20	30	50	50
Mineral Tank (Vortech ™)	9 x 48	10 x 54	12 x 52	13 x 54
Potassium Permanganate Solution Tank Size	10 x 16			
Removal Capacities Iron / Sulfur	10 ppm / 3 ppm			
Service Flow Rate - Continous (gpm)	4	5	6	8
Service Flow Rate - Intermittent (gpm)	6	7	8	10
Backwash Flow Rate (gpm)	5.0	5.0	6.0	7.0
Gallons Used / Regeneration	128	130	173	193
Space Required	9 x 21 x 57	10 x 22 x 62	13 x 24 x 60	12 x 25 x 62
Approximate Shipping Weight (lbs)	157	215	305	362

Note: Caution should always be used in sizing filters! Always choose a unit by first satisfying the *Backwash requirement*. Use of a flow control in the Service Line is highly recommended. Consult the factory or your field sales person with questions.



Whole House Filter



Features

- Signature Series 2[™] control valve
- Legacy View Bluetooth enabled control valve for advanced diagnostics and simplified setup
- Enpress® Vortech[™] distributor plate provide virgorous backwash with no gravel underbed needed
- Adjustable cycle times
- Battery Back-Up
- High backwash flow capability
- 3/4" FNPT stainless steel bypass
- 1" FNPT stainless steel bypass optional
- Poly wound mineral tank with high flow 1" distribution tube
- Optional dome fill hole and closure
- Optional "natural" color
- No chemical regenerants required

General Specifications	WF10-S2	WF15-S2	WF20-S2	WF25-S2	WF30-S2		
Filtration ¹		Less Filter Media					
Filter Media Capacity (cu ft)	1.0	1.5	2.0	2.5	3.0		
Mineral Tank (Vortech ™)	9 x 48	10 x 54	12 x 52	13 x 54	13 x 65		
Service Flow Rate - Continuous ² (gpm)	4	5	6	8	9		
Service Flow Rate - Intermittent ² (gpm)	6	7	8	10	11		
Backwash Flow Rate ³ (gpm)	5.0	5.0	6.0	7.0	7.0		
Gallons Used / Backwash	100	100	120	140	140		
Space Required	9 x 9 x 56	10 x 10 x 62	12 x 12 x 60	13 x 13 x 62	14 x 14 x 74		
Approximate Shipping Weight (lbs)	27	32	35	40	49		

Note 1: See "Filter Media" section for selection of proper media for your filtration application.

Note 2: Use of a flow control in the Service Line is highly recommended.

Note 3: Caution should always be used in sizing filters! Álways choose a unit by first satisfying the *Backwash requirement*. Consult the factory or your field sales person with questions.





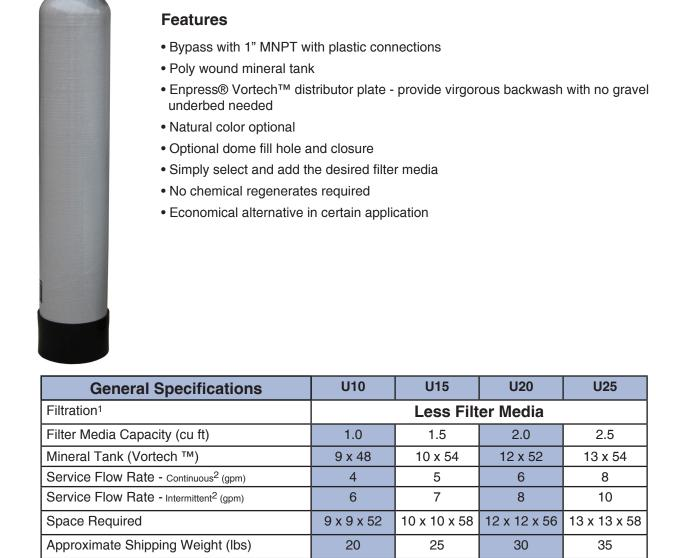
- Signature 2[™] Series Control Valve
- \bullet Patented NSF Std. 61 validated Titanium Oxide Adsorbent Media for the efficient reduction of both Arsenic III & V
- Proprietary Legacy View Bluetooth enabled control valve for advanced water usage & flow monitoring
- Excellent reduction of a wide range of heavy metals including Lead, Cadmium, Copper, Selenium, Uranium, Vanadium & Zinc
- Non-hazardous disposal of media as solid waste media passes EPA TCLP (Toxicity Characteristic Leach Procedure)
- Higher adsorbent capacity than GFO (Granular Ferric Oxide) & GFH (Granular Ferric Hydroxide)

General Specifications	WFA10-S2	WFA20-S2	WFA30-S2
Arsenic/Heavy Metals Adsorption Media (cu ft)	1.0	2.0	3.0
Filter Sand Underbedding (lbs.)	10	20	30
Maximum Iron (ppm)	<0.30	<0.30	<0.30
Maximum Manganese (ppm)	< .04	< .04	< .04
Service Flow Rate Continuous (gpm)*	5.0	8.0	11.0
Service Flow Rate Intermittent (gpm)	7.0	10.0	13.0
Backwash/Rinse Flow Rate (gpm)	2.0	4.0	5.0
Gallons Used Backwash/Rinse	30	60	75
Mineral Tank (Vortech ™)	9 X 48	12 X 52	13 X 65
Space Required (D X W X H in.)	9 X 9 X 56	12 X 12 X 60	13 X 13 X 74
Approximate Shipping Weight (lbs)	80	140	185

Note: CSI recommends treatment system monitoring to determine media break through and change out. For redundancy, a lead / lag style system (two filters plumbed in series) is highly recommended.







Note 1: See "Filter Media" section for selection of proper media for your filtration application.

Note 2: Use of a flow control in the Service Line is highly recommended. Note 3: Caution should always be used in sizing filters! Always choose a unit by first satisfying the *Backwash requirement*. Consult the factory or your field sales person with questions.



Filter Media Selection Guide

Media	Ship Wt. (lbs)	Description	Handles	Used in
SmartBlend SB75 SB10	45 61	Granular / White-Black / Blend of Filter Ag Plus and Katalox Light / Max life expectancy about 8-10 years but is dependent upon pH	Sediment Iron (clear & red) Manganese (clear & red) Sulfur Particles	Nitro and Nitro Pro Reactr and Hydroxr Sidekick
Neutralizer NE50 NE75 NE10	50 64 85	Granular / White / Sacrificial to water with pH, 7.0 / Max pH correction to 7.2 / Lowest pH application 5.8 / Must be replenished about every 6 months to 1 year	Sediment (downflow) pH correction	WF Filter Upflow and Optimizer
Neu-Cor™ NC75 NC10	62 82	Granular / Semi-round / White & Off-white / 70%-30% Blend of Neutralizer & Corosex [®] must be replenished on a regular basis since both components are sacrificial to low pH / Use on pH levels as low as 5.0	Sediment (downflow) pH Correction	WF Filter Upflow and Optimizer
Corosex® CX75 CX10	79 103	Semi-round / Off-White / Magnesium Oxide / Extremely reactive to pH dissolving rapidly adding alkalinity / NEVER use 100% Corosex® in a filter as it will "cement" / 30% Corosex® - 70% Neutralizer is best blend for correcting low pH / Will raise pH from lows around 5.0 to as high as 9.0+ / Must be replenished frequently / consult factory with specific application questions	Sediment (downflow) pH Correction	WF Filter Upflow and Optimizer
Coconut Shell Carbon CN75 CN10	22 30	Black / High carbon-low ash content. Practical for ordinary taste, odor and chrlorine loads. Will impart a high "polish" to the filtered water.	Taste/Odor/Chlorine	WF Filter Upflow and Optimizer
Activated Carbon AC75 AC10	21 28	Granular / Black / Wide application for removal of organics and some inorganics / Must be replaced on a regular basis / Life expectancy varies based on use	Sediment Taste/Odor/Color Chlorine/Iodine	WF Filter Upflow and Optimizer
Catalytic Carbon CC75 CC10	26 34	Granular/Black / enhanced activated carbon that has a higher catalytic power which produces an increased electron transfer for better absorption.	Sulfur Removal Chloramines	WF Filter Nitro and Nitro Pro City Softener
Filter Ag [®] FA75 FA10	21 28	Granular / Off-White / Wide application for removal of sediment / Life expectancy is unlimited	Sediment	WF Filter
Filter Ag Plus FP75 FP10	37 50	Light tan to white, 5 micron filtration	Sediment	WF Filter
Birm® BM75 BM10	37 29	Granular / Gray / Must not be used on waters with a pH < 6.8 / Must have dissolved oxygen present at a level of at least 15% of iron & manganese ppm / Max iron & manganese level 10 ppm / Estimated life about 8-10 years	Sediment Iron (clear & red) Manganese (clear & red)	WF Filter, Reactr
Greensand Plus GP75 GP10	63 85	Granular / Black / Must not be used on waters with a pH <6.8 / Must be regenerated with potassium permanganate on a regular basis / Max iron & manganese level 10ppm/ Max H2S level 3ppm / Estimated life about 8-10 years	Sediment Iron (clear & red) Manganese (clear & red) Hydrogen Sulfide	IF Filter
GT10	42	Arsenic Media	Arsenic III and V	WFA Filter
"D" Gravel DG20 DG50	20 50	Semi-Round / Brown / #20 Flint / Used as underbed for all media in all filters providing for excellent flow distribution in both service and backwash modes / Permanent unless fouled but can be cleaned and re-used.	Underbed	All Non-Vortech Filter Tanks

Filter Media and Gravel are shipped in convenient reusable buckets.



Ultrafilter



Features

- Filtration down to .02 micron excellent for organic color (tannins, colloidal clay, virus, bacteria & cyst reduction
- UF8C Model utilizes the Signature Series[™] Shuttle Valve System to provide automatic clean water backwash of the UF membranes and tank flushing (a pressure tank with 10-12 gallons draw down is required and is not included)
- Membranes are NSF Standard 61 Certified
- Tanks is NSF Standard 44 Certified

General Specifications	UF8C
Micron Rating	.02
Pre-Filtration Required (microns)	<5
Maximum Clear Iron / Manganese (ppm)	0
Service Flow Rate (gpm)	10
Backwash Flow Rate (gpm)	2.0
Gallons Used / Regeneration	10
Space Required	8 x 14 x 56
Approximate Shipping Weight (lbs)	46





- Designed to treat the full flow of the home (up to 40 gpm)
- Simple Filter changes without tools
- No backwash wastewater
- Compact 8"D x 42"H
- Commercial size available 2" in/out (up to 135 gpm)
- NSF Standard 61 Listed
- 150psi working pressure

Cartridge Tanks

General Specifications	CTF8	CTF8-HF
Color	Black	Black
Inlet / Outlet (in.)	1.25″	2″
Maximum Flow Rate (gpm)	60	135
Cartridge Dimensions (in.)	8″ D x 42″ H	8″ D x 42″ H

Carbon Block Filters for Taste/Order Removal & Sediment

General Specifications	CT-20-CB (Blue)	CT-03-CB-AMINE	CT-ACP (Red-High Flow Only)
Micron Rating	20	3	5
Treatment Description	Chlorine / Sediment	Chlorine / Sediment	Chlorine / Sediment
Max Flow Rate / psi drop	60 / 15	55 / 20	150 / 4

Filters for Sediment Removal

General Specifications	CT-105 (Orange)	CT-2005 SWMB (Yellow)	CT-2010 SWMB (Orange)	CT-P1A (Red-High Flow Only)	CT-P5 (Red-High Flow Only)	CT-P20 (Red-High Flow Only)
Micron Rating	10 x 5	20 x 5	20 x 10	Absolute 1	5	20
Treatment Description	Sediment	Sediment	Sediment	Sed / Cyst	Sediment	Sediment
Max Flow Rate / psi drop	60 / 20	60 / 20	50 / 3	100 / 15	125 / 10	135 / 7





Legacy View now comes standard on all Signature 2 Valves

Legacy View makes setting up and monitoring your Chandler Systems water treatment system easier than ever. When used with a Legacy View Valve the user, through the app, can do the following functions:

- · Conveniently view all valve settings and status
- Easily change valve settings
- View current water usage information
- Graphically view water usage information
- Start a regeneration or backwash cycle from your phone or tablet
- Set / view the servicing water treatment dealer information
- Better understand how your system is working and understand what settings are for
- Connect to all of your valves in your system (if they are all Legacy View Valves)
- Manage your connection to your valves





Product Features

- Simple set up through Android Bluetooth App
- 12 VDC operation
- 5 cycles, all fully adjustable
- Programming ease and options increase efficiency, save salt and water
- · Downflow or upflow regenerations
- Strong, durable Noryl® valve body, weather/insect resistant one-piece slide cover
- 9V battery back-up
- Will motor to a drain line shut off position if power fails during regeneration
- Switch Output for:
 - Full Cycle Function
 - Backwash Function
- Limited 7 year warranty

Options

- Bypass valve (Noryl® or Stainless Steel)
- Backwash filter
- Meter and time clock initiated regeneration
- Nitro & Nitro Pro Single Tank Aeration Systems

Valve Specifications		
Valve Material	Noryl®*	
Inlet / Outlet	3/4" - 1"	
Cycles	5	
Flow Rates (50 psi inlet) - Valve Alone		
Continuous (15 psi drop)	21 gpm	
Peak (25 psi drop)	27 gpm	
CV (flow at 1 psi drop)	5.4	
Max. backwash (25 psi drop)	17 GPM	
Regeneration		
Downflow / Upflow	Downflow	
Adjustable Cycles	Yes	
Time Available	99 minutes per cycle	
Meter Information		
Meter Accuracy Range	.25 - 15 gpm +/- 5%	
Meter Capacity Range (gal.)	1 - 9,999	
Dimensions		
Distributor Pilot	1.050" O.D.	
Drain Line	1/2" NPT Q.C.	
Brine Line	3/8"	
Mounting Base	2-1/2" - 8 NPSM	
Height From Top of Tank	7.7"	
Typical Applications		
Water Softener	6" - 16" Diameter up to 4 ft. ³ Capacity	
Iron Filter	6" - 16" Diameter	
Sediment Filter	6" - 16" Diameter	
Carbon Filter	6" - 16" Diameter	
Neutralizing Filter	6" - 16" Diameter	
Additional Information		
Electrical Rating	12 VDC	
Pressure	Hydrostatic: 300 psi Working: 20 - 125 psi	
Temperature	34 ° - 110 ° F	
Noryl is a registered trademark of General Electric Company		

Noryl is a registered trademark of General Electric Company



Signature Series Duplex Control Valve



Product Features

- Salt and water savings by using 100% capacity of the tank in service, before switching to the second tank
- Regenerates immediately when needed for continuous soft water
- Proven technology and performance
- Corrosion-free Noryl®* valve body
- Most parts common to the Signature Valve
- Simple to service and maintain
- Displays current flow rate
- 9-volt battery back-up will motor valve to shut off position & keeps meter active during power failure
- No time clock to set
- Adjustable cycles

Options

• Noryl® or stainless steel bypass valve

Valve Specifications		
Valve Material	Noryl®*	
Inlet / Outlet	3/4" - 1"	
Cycles	6	
Flow Rates (50 psi inlet) - Valve With Meter		
Continuous (15 psi drop)	8.59 gpm	
Peak (25 psi drop)	13.00 gpm	
CV (flow at 1 psi drop)	4.01 gpm	
Max. backwash (25 psi drop)	8.20 gpm	
Regeneration		
Downflow / Upflow	Downflow	
Adjustable Cycles	Yes	
Meter Information		
Meter Accuracy Range	.25 - 15 gpm +/- 5%	
Meter Capacity Range (gal.)	1 - 9,999	
Dimensions		
Distributor Pilot	1.050" O.D.	
Drain Line	1/2" NPT	
Brine Line	3/8"	
Mounting Base	2-1/2" - 8 NPSM	
Height From Top of Tank	7.7"	
Typical Applications		
Water Softener	6" - 12" Diameter	
Additional Information		
Electrical Rating	12vdc	
Estimated Shipping Weight	12 lbs.	
Pressure	Hydrostatic: 300 psi Working: 20 - 125 psi	
Temperature	34 ° - 110 ° F	



Signature Series Control Valve



Features

- 12 VDC
- 9V Battery Back-Up
- Fully Adjustable Cycles
- Durable Noryl ® valve body
- Weather resistant slide cover
- Programming ease and options increase effeciency, save salt and water
- Downflow and upflow regenerations
- Timed brine refill

Options

- Bypass valve (Noryl® or Stainless Steel)
- Backwash filter
- Meter initiated regeneration or time clock

Valve Specifications		
Valve Material	Noryl®*	
Inlet / Outlet	3/4" - 1"	
Cycles	5	
Flow Rates (50 psi inlet) - Valve Alone		
Continuous (15 psi drop)	21 gpm	
Peak (25 psi drop)	27 gpm	
CV (flow at 1 psi drop)	5.4	
Max. backwash (25 psi drop)	17 GPM	
Regeneration - Downflow		
Adjustable Cycles	Yes	
Time Available	99 minutes per cycle	
Meter Information		
Meter Accuracy Range	.25 - 15 gpm +/- 5%	
Meter Capacity Range (gal.)	1 - 9,999	
Dimensions		
Distributor Pilot	1.050" O.D.	
Drain Line	1/2" NPT Q.C.	
Brine Line	3/8"	
Mounting Base	2-1/2" - 8 NPSM	
Height From Top of Tank	7.7"	
Typical Applications		
Water Softener	6" - 16" Diameter up to 4 ft. ³ Capacity	
Iron Filter	6" - 16" Diameter	
Sediment Filter	6" - 16" Diameter	
Carbon Filter	6" - 16" Diameter	
Neutralizing Filter	6" - 16" Diameter	
Additional Information		
Electrical Rating	12 VDC	
Pressure	Hydrostatic: 300 psi Working: 20 - 125 psi	
Temperature	34 ° - 110 ° F	

*Noryl is a registered trademark of General Electric Company





Features

- Solid State microprocessor with easy access front panel settings
- Three modes of operation; meter immediate, meter delayed, or time clock delayed
- Double backwash feature offers optimum regeneration, cleaning ability, and efficiency
- 66 selectable pre-programmed regeneration cycles
- Days override feature; 1-28 days available
- Backwash and brining ability to 22" diameter tanks
- Downflow / Upflow regeneration
- Stores system configuration and operation data in non-volatile memory
- Capacitor back-up with up to 2 hour power carry over
- 12-volt output AC adapter provides safe and easy installation
- Control valve design provides optimum service and backwash rates
- Treated water regenerant refill
- Reliable and proven DC drive

Options

- Bypass valve (Noryl®)
- Backwash filter
- Meter initiated regeneration

Valve Specifications			
Valve Material	Noryl®*		
Inlet / Outlet	3/4" - 1"		
Cycles	6		
Flow Rates (50 psi inlet)	- Valve Alone		
Continuous (15 psi drop)	27 gpm		
Peak (25 psi drop)	35 gpm		
CV (flow at 1 psi drop)	7.0		
Max. backwash (25 psi drop)	27 GPM		
Regeneration			
Downflow / Upflow	Downflow		
Adjustable Cycles	Yes		
Meter Information			
Meter Accuracy Range	.25 - 27 gpm +/- 5%		
Meter Capacity Range (gal.)	20 - 50,		
Dimensions			
Distributor Pilot	1.050" O.D.		
Drain Line	3/4" - 1" NPT		
Brine Line	3/8" or 1/2" O.D. Poly Tube		
Mounting Base	2-1/2" - 8 NPSM		
Height From Top of Tank 7.375"			
Typical Applications			
Water Softener	6" - 22" Diameter up to 7 ft. ³ capacity		
Iron Filter	6" - 22" Diameter		
Sediment Filter	6" - 22" Diameter		
Carbon Filter	6" - 22" Diameter		
Neutralizing Filter	6" - 22" Diameter		
Additional Information			
Electrical Rating	12 VAC		
Pressure	Working: 20 - 125 psi		
Temperature	40 ° - 110 ° F		





Many wells, ponds and other untreated water sources may contain unwanted or harmful organisms. A supply tested drinkable one day, may become contaminated from underground seepage, surface water or ground water fouling from a myriad of sources.

Ultra Violet systems address these concerns without having to add chemicals like chlorine to water or changing its chemical compositon

Water Quality Parameters

UV disinfection is extremely effective against microorganisms but only if the UV light can pass through the water it needs to treat. This means that the quality of your water is very important in order to ensure complete disinfection. Treated water should be tested for at the least the parameters listed below. If the water exceeds the listed parameters CHANDLER strongly recommends that appropriate pretreatment equipment be installed (equipment required will depend on parameters being treated):

Hardness: <7 gpg (120 mg/L) – if hardness level is 7 gpg or slightly below the quartz sleeve must be cleaned periodically in order to ensure efficient UV penetration; if above the water should be softened.
Iron (Fe): <0.3 ppm (0.3 mg/L)
Manganese (Mn): <0.05 ppm (0.05 mg/L)
Turbidity: < 1 NTU
Tannins (organics): <0.1 ppm (0.1 mg/L)
UVT (transmittance): >85%

General Specifications	UV11	UV11D	UV15D
Lamp	UVLMP-11	UVLMP-11	UVLMP-15
Sleeve	UVQTZ-11	UVQTZ-11	UVQTZ-15
Max GPM* @ 30mj / cm ²	11	11	15
Inlet / Outlet	3/4" MNPT	3/4" MNPT	1" MNPT
Chamber	35.2″ x 2.5″	35.2″ X 2.5″	40″ x 2.5″
Solenoid	No	Optional	Optional
Lamp Out Indicator (audible & visual)	Yes	Yes	Yes
Lamp Life Countdown	No	Yes	Yes
Digital Display	No	Yes	Yes
UV Monitor	No	Optional	Optional
Shipping Weight	15 lbs	15 lbs	18 lbs



TFC Reverse Osmosis



Features

All in one simple system that fits under your sink! Treatment of water by reverse osmosis represents a modern breakthrough in water filters. Water is processed at the molecular level, providing you and your family a reliable supply of quality drinking water.

That's why major bottled water companies use this process to filter water prior to bottling. CSI has combined this fantastic reverse osmosis process with quality components to create a compact drinking water appliance that fits neatly under your sink.

General Specifications	TFC3 NSF CERTIFIED	TFC4 NSF CERTIFIED	TFC300
Membrane Rating ¹ Production TDS Reduction	41-53 Gallons / Day 96%	41-53 Gallons / Day 96%	41-53 Gallons / Day 96%
System Rating ² Production TDS Reduction	12 Gallons / Day 95%	12 Gallons / Day 95%	12 Gallons / Day 95%
Input Water Requirements	TFC3	TFC4	TFC300
Water Pressure	40 - 100 psi	40 - 100 psi	40 - 100 psi
Total Dissolved Solids (TDS)	2000 max.	2000 max.	2000 max,
Temperature	40 - 110º F.	40 - 110º F.	40 - 110º F
рН	4 - 11	4 - 11	4 - 11
Maximum Hardness (gpg)	<10	<10	<10
Maximum Iron (ppm)	<.1	<.1	<.1
Maximum Manganese (ppm)	<.05	<.05	<.05
Bacteria	None	None	N/A
Maximum Hydrogen Sulfide	None	None	N/A
Tannins	None	None	N/A
Replacement Components	TFC3	TFC4	TFC300
Sediment / Carbon Prefilter	PRE-GAC	PRE-GAC	PRE-GAC
Membrane	MM-TFC	MM-TFC	MM-TFC
Carbon Postfilter	PST-GAC	PST-GAC	PST-GAC
Carbon Polishing Filter	N/A	M-POL or M-POL-JG	N/A

Note 1: Measured at 65 psi, 77°F, 250 ppm TDS, discharging to atmosphere. Actual system production and contaminent reduction will depend upon water temperature, pressure, pH, and T.D.S. level, membrane variation and usage pattern.





Description	TFC Series
Replacement Membrane	MM-TFC
Replacement Prefilter	PRE-GAC
Replacement Postfilter	PST-GAC
Replacement Polishing Filter ("D" Models Only)	M-POL-JG
Optional Booster Pump Recommended for TDS 800+ or low inlet psi	BP-3

Description	Catalog Number
100" Roll (clear) 1/2" ID Drain Line Tubing for Softeners and Filters	DL-100-C
Potassium Permanganate - Case of 6 / 2# Bottles	KF02N
Media Funnel	U-1006
Res-Care Softener Resin Cleaner-1 Gallon Case of 4	RK128N
Res-Care Kit 64 oz.	RK15
Res-Care 6-pack 64 oz. Kit	RK15K
Res-Care 4-pack 64 oz.	RK64N





Comes Standard with every CSI Softener		
Single Pack	SS1WS	
24 Pack	SS24WS	

Like millions of people in America, you may have water quality treatment equipment installed in your home. You count on those systems to provide all the benefits of softened water and clean drinking water.

But if your water treatment equipment is not properly sanitized, bacteria can grow and multiply wherever the water sits, including on the inside surfaces of tanks and hoses. When water sits, chlorine levels drop, reducing its chemical ability to prevent bacterial growth. Filters can also filter out chlorine, making the water more susceptible to bacterial growth.

That's why Water Quality Professionals rely on Sani-System Liquid Sanitizer Concentrate. Specially designed to maintain the quality and performance of water softeners, Sani-System sets the standard for sanitizing.

Sanitizes in just 60 secondsEPA and NSF Certified for use in water softeners



Permanent Sediment Filters



Features

- Economical Alternative to Cartridge Systems
- Reusable Polyester Filter Screen Standard 100 Mesh
- Centrifuge Spin Down Sediment Separation Technology
- Remove Sediment in Seconds Through Bottom Fitting
- Sediment Visible Through Clear Bowl
- High Service Flow Rate
- Unique Element Design Traps Sediment in Bowl
- All Molded, Non-Corrosive Materials
- Clear Bowl Easily Removed for Total Cleaning
- Clear Sump Removes Without Use of Tools
- Install on Suction or Discharge Side of Pumps
- Screens Available in Sizes From 24 to 1,000 mesh (prices vary)

General Specifications	SS-20100	SS-6060
Application	Sediment Removal	Sediment Removal
Maximum Service Flow Rate (gpm)	20	50
Standard Element Mesh Size	100	60
Optional Mesh Sizes Available	24/30/40/100/140/250/500/1000	24/30/40/100/140/250/500/1000
Plumbing Connection	1" Slip	1.5" Slip
Drain Port Size	1/2" MNPT	1/2" MNPT
Space Required (D x W x H) in inches	3 x 6 x 12	3 x 6 x 13
Approximate Shipping Weight	3 lbs.	3 lbs.



Tank Accessories



Shark Skin Jacket

- · Easy to apply with a quick zip
- · No need to remove valve or plumbing
- Insulates tank
- No more condensation
- No more puddles on floor
- · Can be applied to most media tank sizes
- Order separately from equipment Black Color Only

Item Number	Description
SK9J	Shark Skin Jacket for 9 x 48 Tank
SK10J	Shark Skin Jacket for 10 x 54 Tank
SK12J	Shark Skin Jacket for 12 x 52 Tank
SK135J	Shark Skin Jacket for 13 x 54 Tank

REVERE Wireless Low Salt Alarm

Features

- Notifies you almost anywhere in your home when it's time to add salt
- Installs in minutes onto any 3.5" & 4" Brine Well
- Proprietary paddle design provides the most accurate salt level indication on the market
- Revere Paddle Extender Available
- Patent Pending



Part #R-2014-EXT



Receiver w (2) AA Batteries Transmitter w Power Supply 7" Paddle Extender

Ideal for brine tanks 35"high +

Part #R-2014



Includes: Receiver w (2) AA Batteries Transmitter w Power Supply

Ideal for brine tanks 28"-33" high





438 Test Kit Tests for Hardness, pH, Iron, Manganese, Tannin, H2S and TDS

Field Test Kits



2401 Test Kit Tests for Hardness, pH and Iron



2059 Test Kit Tests for Hardness, pH, Iron, Tannin, H2S, Chlorine and Nitrate



K9510 Test Kit Tests for H2S only



Pocket Meters pH - Part Number #PPH-1 TDS - Part Number #TDS-4



Arsenic Test Kits 5 Tests - #481297-5 50 Tests - #481297-I





Strips Available to Test the Following:

pH - Part Number 1974 Nitrate / Nitrite - Part Number 2996 Hydrogen Peroxide - Part Number 10254 Manganese - Part Number 481020 Total Hardness - Part Number U1021 Total & Free Chlorine - Part Number U1025

Complete Water Well Testing Kit



- Tests for coliform and e-coli bacteria
- Test for 22 heavy metals and minerals (including arsenic)
- Tests for 7 inorganic chemicals, 5 physical factors, 4 trihalomethanes and 47 volation organic chemicals (VOC)
- Tests for 20 additional herbicides and pesticides
- Part Number WC-9002





Watercheck with Pesticide Option

Analytes and Minimum Detectable Levels

Parameter	MDL (mg/l)	Parameter	MDL (mg/l)	Parameter	MDL (mg/l)
Bacteria		Organic Chemicals - Trihalomethanes			
Total Coliform and E.Coli	(Presence/Absence)	Bromodichloromethane	0.002	Dichlorodifluoromethane	0.002
Inorganic Chemicals - Metals		Bromoform	0.004	Dichloromethane	0.002
Aluminum	0.1	Chloroform	0.002	Ethylbenzene	0.001
Arsenic	0.005	Dibromochloromethane	0.004	Ethylenedibromide (EDB)	0.001
Barium	0.30	Total THMs	0.002	Methyl Ethyl Ketone	0.010
Cadmium	0.002	Organic Chemicals - Volatiles		Methyl tert-butyl ether	0.004
Calcium	2.0	1,1-Dichloroethene	0.001	Styrene	0.001
Chromium	0.010	1,1-Dichloroethane	0.002	Tetrachloroethene (PCE)	0.002
Copper	0.004	1,1-Dichloropropene	0.002	Tetrahydrofuran	0.010
Iron	0.020	1,2-Dichlorobenzene	0.001	Toluene	0.001
Lead	0.002	1,2-Dichloroethane	0.001	Trans-1,2-Dichloroethene	0.002
Lithium	0.001	1,2-Dichloropropane	0.002	Trans-1,3-Dichloropropene	0.002
Magnesium	0.10	1,3-Dichlorobenzene	0.001	Trichloroethene (TCE)	0.001
Manganese	0.004	1,3-Dichloropropane	0.002	Trichlorofluoromethane	0.002
Mercury	0.001	1,4-Dichlorobenzene	0.001	Vinyl Chloride	0.001
Nickel	0.02	1,1,1-Trichloroethane	0.001	Xylene	0.001
Potassium	1.0	1,1,2-Trichloroethane	0.002	Pesticides, Herbicides and PCBs (A	dd-on Option)
Selenium	0.020	1,2,3-Trichlorobenzene	0.002	2,4-D	0.010
Silica	0.1	1,2,3-Trichloropropane	0.002	Alachlor	0.001
Silver	0.002	1,2,4-Trichlorobenzene	0.002	Aldrin	0.002
Sodium	0.1	1,1,1,2-Tetrachloroethane	0.002	Atrazine	0.002
Strontium	0.001	1,1,2,2-Tetrachloroethane	0.002	Chlordane	0.001
Uranium	0.001	2-Chlorotoluene	0.001	Dichloran	0.002
Zinc	0.004	2,2-Dichloropropane	0.002	Dieldrin	0.001
Inorganic Chemicals and Physical F	actors	4-Chlorotoluene	0.001	Endrin	0.0001
Alkalinity (Total as CaCO3)	20	Acetone	0.010	Heptachlor	0.0004
Bromide	0.5	Benzene	0.001	Heptachlor Epoxide	0.0001
Chloride	5.0	Bromobenzene	0.002	Hexachlorobenzene	0.0005
Fluoride	0.5	Bromomethane	0.002	Hexachlorocyclopentadiene	0.001
Hardness	10	Carbon Tetrachloride	0.001	Lindane	0.0002
Nitrate as N	0.5	Chlorobenzene	0.001	Methoxychlor	0.002
Nitrite as N	0.5	Chloroethane	0.002	PCBs	0.0005
Orthophosphate	2.0	Chloromethane	0.002	Pentachloronitrobenzene	0.002
pH (Standard Units)	-	Cis-1,2-Dichloroethene	0.002	Silvex (2,4,5-TP)	0.005
Sulfate	5.0	Cis-1,3-Dichloropropene	0.002	Simazine	0.002
Total Dissolved Solids	20	Dibromochloropropane (DBCP)	0.001	Toxaphene	0.001
Turbidity (Turbidity Units)	0.1	Dibromomethane	0.002	Trifluralin	0.002

Note: The Watercheck and Watercheck with Pesticides test packages are intended to be used as informational screening packages and may not be used for regulatory compliance.



WATER TREATMENT EQUIPMENT

This warranty cannot be transferred - it is extended only to the original purchaser or first user of the product. by accepting and keeping this product, you agree to all of the warranty terms and limitations of liability described below.

Important Warning: Read carefully the CSI Water Treatment Systems Equipment Installation, Operating and Maintenance Instructions Manual to avoid serious personal injury and property HAZARDS and to ensure safe and proper care of this product.

Model Numbers Covered: Water Softeners, Media Filters and Upflow Filters

*FOR AS LONG AS YOU OWN AND LIVE IN YOUR SINGLE FAMILY HOME, this warranty covers your water treatment equipment, if you are the first user of this CSI Water Treatment Systems equipment and purchased it for single family home use - subject to all of the conditions, limitations and exclusions listed below. Purchasers who buy the CSI Water Treatment Systems equipment for other purposes, and other component parts are subject to more limited warranties and you should read all of the terms included in this form to make sure you understand your warranty.

What is covered by this warranty?

CSI Water Treatment Systems warrants that at the time of manufacture, the water treatment equipment shall be free from defects in material and workmanship as follows:

Product	Warranty
Residential Mineral Tank	10 Years
Proprietary Control Valves	7 Years
Other Softener / Filter Control Valves	5 Years
Brine Tank	5 Years
Residential Reverse Osmosis System	5 Years
Other Accessories and Parts	1 Year
Brine Tank Components	1 Year
REVERE Wireless Low Salt Alarm	90 Days

* This warranty does not include media and/or cartridge filter elements.

Additional Terms & Conditions

What CSI Water Treatment Systems will do if you have a covered warranty claim CSI will at its option either make repairs to correct any defect in material or workmanship or supply and ship either new or used replacement parts or products. CSI will not accept any claims for labor or other costs.

Additional Exclusions and Limitations

This warranty is non-transferable and does not cover any failure or problem unless it was caused solely by a defect in material or workmanship. In addition, this warranty shall not apply:

- If the water treatment equipment is not correctly installed, operated, repaired and maintained as described in the Installation, Operating & Maintenance Instructions Manual provided with the product.
- Defects caused as a direct result of the incoming water quality

- If the tank is not the size indicated for the supply line size of the installation, as described in the manual.
- To any failure or malfunction resulting from abuse (including freezing), improper or negligent; handling, shipping (by anyone
- If the unit has not always been operated within the factory calibrated temperature limits, and at a water pressure not exceeding 125 psi other than CSI), storage, use, operation, accident; or alteration, lightning, flooding or other environmental conditions;
- To any failure or malfunction resulting from failure to keep the unit full of potable water, free to circulate at all times; and with the tank free of damaging water sediment or scale deposits;
- This warranty does not cover labor costs, shipping charges, service charges, delivery expenses, property damage, administrative fees or any costs incurred by the purchaser in removing or reinstalling the water treatment equipment.
- The warranty does not cover any claims submitted to CSI more than 30 days after expiration of the applicable warranty, and does not apply unless prompt notice of any claim is given to an authorized CSI Dealer or to CSI or a designated contractor is provided access to the installation and to the water treatment equipment.

THESE WARRANTIES ARE GIVEN IN LIEU OF ALL OTHER EXPRESS WARRANTIES. NO CSI REPRESENTATIVE OR ANY OTHER PARTY IS AUTHORIZED TO MAKE ANY WARRANTY OTHER THAN THOSE EXPRESSLY CONTAINED IN THIS WARRANTY AGREEMENT.

Additional Warranty Limitations

ANY IMPLIED WARRANTIES THE PURCHASER MAY HAVE, IN-CLUDING THE IMPLIED WARRANTIES OF MERCHANTABILITY AND FITNESS FOR A PARTICULAR PURPOSE, SHALL NOT EXTEND BE-YOND THE APPLICABLE TIME PERIODS SPECIFIED ABOVE. Some states do not allow limitations on how long an implied warranty lasts, so the above limitations may not apply to you.

Limitations of Remedies

The remedies contained in this warranty are the purchaser's exclusive remedies. In no circumstances will CSI or the seller of the product be liable for more than, and purchaser-user's remedies shall not exceed, the price paid for the product. In no case shall CSI or seller be liable for any special, incidental, contingent or consequential damages. Special, incidental, contingent and consequential damages for which CSI is not liable include, but are not limited to, inconvenience, loss or damage to property, consequential mold damage, loss of profits, loss of savings or revenue, loss of use of the products or any associated equipment, facilities, buildings or services, downtime, and the claims of third parties including customers. Some states do not allow the exclusion or the limitation of incidental or consequential damages, so the above limitations or exclusion may not apply to you.

What to do if you have a problem covered by this warranty Any warranty coverage must be authorized by CSI. Contact the person from whom you purchased the product, who must receive authorization from a CSI Dealer.

If your product is new and not used and you wish to return it, contact your CSI Dealer.



Notes:

